

Date: Jahuary 19, 2001

From: WHO Collaborating Center for

Research, Training and Eradication of Dracunculiasis

Subject: GUINEA WORM WRAP-UP # 109

To: Addressees

## Detect Every Case (within 24 hours), Contain Every Worm (immediately)!

## SUDAN REPORTS 73% OF WORLD'S CASES; HYDRO POLYMERS DONATES 9 MILLION PIPE FILTERS

According to provisional figures received so far for 2000, Sudan has reported 73% of all cases of dracunculiasis for the year (Figure 1, Table 1). Of the provisional total of 51,515 cases reported from Sudan through November, only 90 were reported from northern states (map, state line-listing) (99% reporting rate) and 49 of those were imported by displaced persons from endemic areas in the southern states. 80% of the 90 cases in

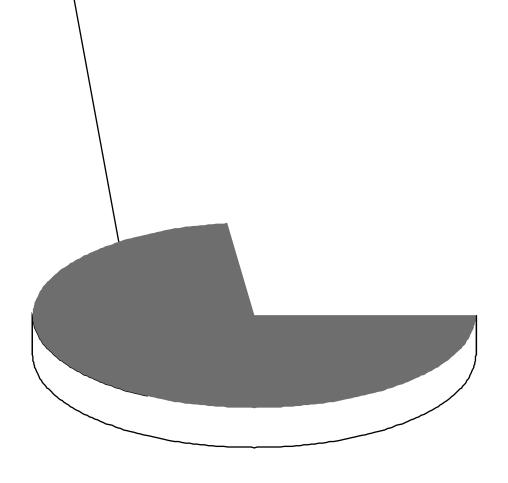


Table 1
Number of cases contained and number reported by month during 2000\*
(Countries arranged in descending order of cases in 1999)




Table 2

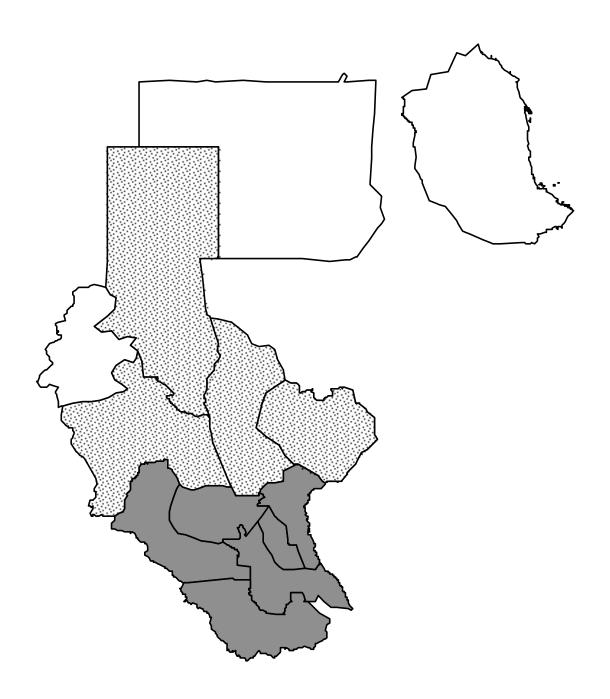
# SUDAN GUINEA WORM ERADICATION PROGRAM ANALYSIS BY STATE: JANUARY - NOVEMBER 2000

		Percent of Endemic Villages							
State			mber of ases*	Percent of Cases Contained	Reporting	Health Education	Full Filter Coverage	Safe Water	Abate
Warab	1813		18338	44	18	32	14	38	0
Jongoli	2229		16074	31	23	37	37	29	0
Buheirat (Lakes)	1198		7579	47	46	72	29	50	3
Bahr Al Jabal	360		2912	54	54	84	34	36	9
East Equatoria	295		1693	64	54	59	8	56	4
Upper Nile	200		1788	33	31	49	19	19	3
W. Bahr Al Gazal	257		1179	64	85	89	77	98	4
N. Bahr Al Gazal	804		1073	54	63	69	58	81	0
W. Equatoria	446		445	49	47	96	31	36	17
Unity	194		344	36	49	51	37	29	1
W. Kordufan	38	(20)	30	77	100	71	68	92	26
Sinnar	9	(2)	22	82	99	56	56	67	56
N. Darfur	10	(15)	15	100	100	100	100	100	100
S. Kordufan	13	(4)	12	67	65	85	92	100	15
White Nile	6	(6)	6	100	100	100	33	83	17
S. Darfur	6	(2)	4	25	100	100	17	50	50
Blue Nile	5	(1)	1	100	100	100	20	100	40
Khartoum	1		0	0	100	100	0	100	0
Totol Sudan	7884		51515	42	36	53	26	44	3

<sup>\* ( # ) =</sup> number of cases imported from other (southern) states. Included in total.

The latest status of interventions against dracunculiasis in all of Sudan is summarized in Table 2. A total of 678,122 cloth filters for household use and 134,051 pipe filters for personal use were distributed in Sudan in January-December 2000. Operations in much of the endemic southern areas of Sudan continue to suffer from disruptions caused by withdrawal of several NGOs in the controversy over signing a Memorandum of Understanding, and increased bombings and evacuations in 2000. Cases were exported internationally to Ethiopia (7), Uganda (5), Kenya (3), and Central African Republic (1). The Sudan GWEP held its first quarterly Coordination Meeting of 2001 in Khartoum on January 15<sup>th</sup>-16<sup>th</sup>, Mr. Craig Withers





## **COTE D'IVOIRE PREPARING FOR 2001**

Cote d'Ivoire has reported a provisional total of 290 dracunculiasis cases in 54 villages in 2000, of which 179 cases (62%) were reportedly contained. This is a reduction of –38% from the 476 cases reported in 1999, in 89 villages. Only one case has been reported provisionally for December 2000, and that case was imported, from Burkina Faso. 79% of Cote d'Ivoire's cases in 2000 occurred in only 10 villages. The status of interventions in these 10 villages is summarized in Table 3. This program held the first meeting of its steering committee in 2001 on January 4<sup>th</sup>, chaired by the National Program Coordinator, <u>Dr. Henri Boualou</u>. Participants included senior program headquarters staff as well as representatives of The Carter Center/Global 2000, UNICEF, and MAP International. MAP International will assist the national program in areas that include villages #2, #4, #5, #6, and #9. While in Cote d'Ivoire for this meeting, <u>Dr. Donald Hopkins</u> of The Carter Center also met with the minister of health, WHO and US Peace Corps.

Map 2

Table 3
Line-Listing Of 10 Highest Endemic Villages In Cote d'Ivoire In 2000

Village Name (District) Peak Transmission Month(s)	Population	# of Cases 2000	Filters	# of Abate Treatments	Water Supply**	# of IEC Sessions
Lenagnora (Bouna) June-September	380pop.; 50 h/h	46	290	47	1+	45
Kouakou Krakro (Bondoukou) January-February	2455 pop.; 350 h/h	43	160	2	1+,2-	44
Wankro (Divo) March-May	200 pop.; 33 h/h	40	105	26	1+	36
Timbo (M'bahiakro) April-June	1200 pop.; 300 h/h	40	115	15	1+	21
Ouroutara (Bondoukou) January-April, June	1300 pop.; 201 h/h	12	20	21	1+	27
Tedene-Bambara (Dabakala) June-July	1380 pop.; 230 h/h	12	200	11	2+, 1-	8
Korokopla (Seguela) January-March	961 pop.; 250 h/h	11	198	15	3+	13
Bambalouma (Seguela) February-March	1998 pop.; 250 h/h	8	140	17	1+	25
Koguinan (Bondoukou) January-February	290 pop.; 49 h/h	7	?	?	1-	?
Ebilassokro (Abengourou) April-June, August	113 pop.;	190	190	0	0	8

<sup>\*\*1+=1</sup> well, working; 1-=1 well, not working. Villages #1 and #3 received new wells in 2000. Cases in Ebilassokro were imported from Ghana.

Villages #2, #5, and #9 held "Worm Week" community mobilization sessions organized by US Peace Corps in 2000. Peace Corps volunteers are assigned in villages #2, #4, #5, #7, and #9.

Percentage of Endemic Villages Reporting and Percentage Change in Number of Indigenous Cases of Dracunculiasis During 1999 and 2000\*, by Country

COUNTRY	ENDEMIC	VILLAGES	CASES R	EPORTED	% REDU	1999 - 2000 % IN	CREASE		
	REPORTING 1+ CASES	%	1999	2000	70 KEB 0	70 II TOTAL / 10L			
	1999 - 2000	REPORTING**			-100	-50	0		50
ETHIOPIA (12)	38	100	249	53	-79			'	<u> </u>
UGANDA(12)	130	100	316	92	-71				
BENIN (12)	167	95	473	162	-65				
MAURITANIA (9)	41	100	202	84	-	58			
TOGO (12)	212	98	1594	812		-49			
NIGERIA (12)	1393	100	13247	7818		-41			
COTE D'IVOIRE (12)	112	100	467	276		-41			
BURKINA FASO (9)	198	NR	2119	1259		-41			
NIGER (12)	180	100	1912	1159		-39			
MALI (12)	116	82	404	281		-30			
SUDAN** (11)	4761	36	64172	55515		-20			
GHANA (11)	1513	99	7140	6567			-8		
CENT. AFRICAN REP. (9)	32	NR	17	29					
TOTAL*	8893	58	92312	70110		-24			
TOTAL (without Sudan )*	4132	98	28140	18595		-34			

Table 4

Dracunculiasis Eradication Campaign

Reported Importations and Exportations of Cases of Dracunculiasis: 2000

»»» To  »»» Benin  »»» Cote d'Ivoire  »»» Cote d'Ivoire  »»» Ghana  »»» Mali  »»» Niger   »»» CAR  »»» Ethiopia  »»» Kenya	Jan. 3 0 0 1 1 0 1	9 Peb. 2 0 3 0 0 0 0 0 0 0 0 0 0 0 0 0 0 0 0 0	0 1 0 0 0 0	0 0 0 0 0 0 0 0 0 0 0 0 0 0 0 0 0 0 0	May 0 3 0	June 1 3 3 1	0 0 1	Aug. 0 0 1	Sept 0 0 1	Oct. 0 0 0 0	Nov. 0 0 0 1	Dec. 1 0 0	Total 11 6 10	exported Ghana = 27		
»»» Cote d'Ivoire  »»» Togo  »»» Cote d'Ivoire  »»» Ghana  »»» Mali  »»» Niger  »»» CAR  »»» Ethiopia	0 0 1 0 0 1	0 3	0 1 0 0	0 0	3 0	3	0	0	0	0	0	0	6 10 8	Ghana = 27		
»»» Togo  »»» Cote d'Ivoire  »»» Ghana  »»» Mali  »»» Niger  »»» CAR  »»» Ethiopia	0 0 0 1	0 0	0 0	0 0	3	3	1	1	1	0	0	0	10	Ghana = 27		
»»» Cote d'Ivoire  »»» Ghana  »»» Mali  »»» Niger  »»» CAR  »»» Ethiopia	1 0 0	0 0 0	0	0	3								8			
»»» Ghana  »»» Mali  »»» Niger  »»» CAR  »»» Ethiopia	0 0	0	0	0		1	0	0	1	0	1	1				
»»» Mali  »»» Niger  »»» CAR  »»» Ethiopia	0	0	-	0												
»»» Niger  »»» CAR  »»» Ethiopia	0	0	-	-	0								1			
»»» CAR »»» Ethiopia	1		0	0		0	2	4	1	0	0	0	7	Burkina Faso = 18		
»»» Ethiopia		0			1	0	0	0	1	0	0	0	2	i		
»»» Ethiopia		0														
·	_	J	0	0	0	0	0	0	0	0	0	0	1			
»»» Kenya	0	0	0	1	0	1	3	0	1	0	0	1	7	Sudan = 16		
•	0	0	0	0	0	0	1	0	1	0	1	0	3	Sudan = 10		
»»» Uganda	0	0	0	0	0	2	1	0	0	0	0	2	5			
		ı	ı	ı		1					1	ı				
»»» Benin			1										1			
»»» Cameroon	0	0	0	0	0	0	0	1	0	2	0	0	3	Nigeria = 8		
»»» Niger	0	0	0	0	3	0	0	0	0	0	0	0	3			
»»» Togo	0	0	0	0	1	0	0	0	0	0	0	0	1			
»»» Benin	3	1	0	0	0	1	1	0	1	0	0	1	8	Togo = 8		
				_	_	_	_				_	_	_			
»»» Togo	0	0	0	0	0	1	0	1	0	3	0	0	5	Benin = 5		
»»» Mali	0	0	0	0	0	0	1	1	1	0	0	1	4	Niger = 4		
»»» Niger	0	0	0	0	1	0	0	0	1	0	0	0	2			
»»» Burkina Faso	0	0	0	0	2	0	0	0	0	0	0	0	2	Mali = 4		
Durding Face	0	0	0	0		4		0	0	0	0	0				
»»» Burkina Faso	U	U	U	Ü	U	1	U	U	U	U	U	U	1	Cote d'Ivoire = 1		
Total	8	6	6	1	14	14	10	8	9	5	2	7	91	1		
» : : : : : : : : : : : : : : : : : : :	»» Benin  »» Cameroon  »» Niger  »» Togo  »» Benin  »» Togo  »» Mali  »» Niger	»» Benin         0           »» Cameroon         0           »» Niger         0           »» Togo         0           »» Benin         3           »» Togo         0           »» Mali         0           »» Niger         0           »» Burkina Faso         0	»» Benin       0       0         »» Cameroon       0       0         »» Niger       0       0         »» Togo       0       0         »» Benin       3       1         »» Togo       0       0         »» Mali       0       0         »» Niger       0       0         »» Burkina Faso       0       0         »» Burkina Faso       0       0	»» Benin       0       0       1         »» Cameroon       0       0       0         »» Niger       0       0       0         »» Togo       0       0       0         »» Benin       3       1       0         »» Togo       0       0       0         »» Mali       0       0       0         »» Niger       0       0       0         »» Burkina Faso       0       0       0	»» Benin       0       0       1       0         »» Cameroon       0       0       0       0         »» Niger       0       0       0       0         »» Togo       0       0       0       0         »» Benin       3       1       0       0         »» Togo       0       0       0       0         »» Mali       0       0       0       0         »» Niger       0       0       0       0         »» Burkina Faso       0       0       0       0         »» Burkina Faso       0       0       0       0	»» Benin       0       0       1       0       0         »» Cameroon       0       0       0       0       0         »» Niger       0       0       0       0       3         »» Togo       0       0       0       0       1         »» Benin       3       1       0       0       0         »» Togo       0       0       0       0       0         »» Mali       0       0       0       0       0         »» Niger       0       0       0       0       1         »» Burkina Faso       0       0       0       0       0         »» Burkina Faso       0       0       0       0       0	»» Benin         0         0         1         0         0         0           »» Cameroon         0         0         0         0         0         0         0           »» Niger         0         0         0         0         0         1         0           »» Benin         3         1         0         0         0         1           »» Togo         0         0         0         0         0         1           »» Mali         0         0         0         0         0         0           »» Niger         0         0         0         0         1         0           »» Burkina Faso         0         0         0         0         0         1	»» Benin         0         0         1         0         0         0           »» Cameroon         0         0         0         0         0         0         0           »» Niger         0         0         0         0         1         0         0           »» Benin         3         1         0         0         0         1         1           »» Togo         0         0         0         0         0         1         0           »» Mali         0         0         0         0         0         0         1           »» Niger         0         0         0         0         1         0         0           »» Burkina Faso         0         0         0         0         0         1         0	»» Benin         0         0         1         0         0         0         0           »» Cameroon         0         0         0         0         0         0         0         0           »» Niger         0         0         0         0         0         0         0         0           »» Benin         3         1         0         0         0         1         1         0           »» Togo         0         0         0         0         0         1         1         0           »» Mali         0         0         0         0         0         1         1           »» Niger         0         0         0         0         1         0         0           »» Burkina Faso         0         0         0         0         0         1         0         0	»» Benin         0         0         1         0         0         0         0         0           »» Cameroon         0         0         0         0         0         0         0         1         0           »» Niger         0         0         0         0         0         0         0         0         0         0         0           »» Benin         3         1         0         0         0         1         1         0         1           »» Togo         0         0         0         0         0         1         0         1         0           »» Mali         0         0         0         0         0         1         1         1           »» Niger         0         0         0         0         1         0         0         1           »» Burkina Faso         0         0         0         0         0         0         0         0	»» Benin         0         0         1         0         0         0         0         0         0           »» Cameroon         0	»» Benin         0         0         1         0<	»» Benin         0         0         1         0<	»» Benin         0         0         1         0<		

<sup>\*</sup> Provisional

### WHO ASSISTS YEMEN DURING PRE-CERTIFICATION OF ERADICATION



From 8 to 30 November 2000, Dr. Ahmed Tayeh, A WHO staff member, visited Yemen as a follow-up to an earlier consultation (Guinea Worm Wrap-Up #107, page 8) which investigated over 330 rumors of cases of dracunculiasis generated by questions about the presence of the disease during polio National Immunization Days. Upon further investigation, based on interviews, reports and description from the patients, their relatives

and close contacts, Dr. Tayeh found two additional alleged cases. One such case was said to have occurred in September 1999 in Al-Hodeidah Governorate and the other in October 2000 in Al-Mahweet Governorate. During the 1994-1997 campaign, cases of dracunculiasis were never confirmed in these Governorates. These findings have prompted WHO to support extra efforts for dracunculiasis surveillance and other interventions. Some 600 Village Health Workers will be trained in early January 2001 in the detection of cases, the reporting of rumors, and the dissemination of information on dracunculiasis prevention. The development and production of information/education/communication materials, and TV and radio programs will be completed by December 2000. These materials will describe the disease and its prevention, and announce a reward of US \$200 for information on new confirmed cases. A follow-up visit will be carried out in early 2001.

(Editorial note) The last indigenous case of dracunculiasis in Yemen was reported in September 1997 (Guinea Worm Wrap-Up #85, page 3). The current investigation of alleged cases occurring since that time is essential and applauded. It is, however, also critical that the accepted definition of a case of Guinea worm disease (a person with a skin lesion and a Guinea worm protruding from that lesion) be applied in a regorous and active manner. The current findings of alleged cases should not be the basis for declaring that transmission is occurring in Yemen, or elsewhere, but rather, as is indicated by the WHO, it should be the basis for making sure that active surveillance is occurring to determine if ongoing transmission sill exists, and for the institution of interventions, should transmission be documented. This situation should be a strong clarion call to all countries in the end stages of their eradication programs. This fervent message is that maintenance of an active and sensitive surveillance system is as fundamental to the late stages of the program as it was to the establishment of the program. This must be the basis of the eventual certification process. In countries that claim that transmission of dracunculiasis no longer occurs, the burden of proof about alleged sporadic cases needs to be higher than an historical report alone. In regard to such cases in Yemen, it will be important to determine the presumed chain of transmission of isolated cases in disparate localities, and whether there were other concurrent cases that had not been reported. Beyond the follow-up of these alleged cases, it will be even more critical to establish prospective, enhanced surveillance in areas both previously known to be endemic and those that were not considered so. The establishment of standard rumor registries and a policy for their immediate follow-up would be most useful in such settings.

### IN BRIEF

<u>Uganda</u> reported zero indegenous cases in December 2000 for the second month in a row. An Interdistrict Meeting will be held on January 22-23, 2001.

Representatives of different levels of the Guinea Worm Eradication Programs of <u>Burkina Faso</u>, <u>Mali</u>, and <u>Niger</u> met at Gao, Mali, on December 19-20, 2000. The next meeting will be held in Niger in October 2001.

Health and Water sector participants from the five endemic regions in <u>Niger</u>'s Guinea Worm Eradication Program met at Tillabery on November 13-15, 2000. At the meeting, it was agreed to modify the case containment definition being used in Niger to allow only 24 hours for detection after worm emergence (versus the 72 hours Niger had been using).

<u>Nigeria</u> At Nigeria's steering committee meeting on December 6, 2000 the Federal Ministry of Water Resources reported that it had concluded arrangements with UNICEF to jointly provide 3,000 safe water sources in 1,904 dracunculiasis endemic villages during 2001.

Ghana will hold its next national review at Ho, Volta Region during the week of March 19-23, 2001. Global 2000 has recently provided 60,000 prefabricated filters, six new engines to rehabilitate 4 wheel drive vehicles, and is producing another 400,000 filters for the program locally.

<u>Burkina Faso</u> convined a national review of its Guinea Worm Eradication Program in Ouahigonga on January 16 - 18. The main purpose was to review the Plan of Action for the program for 2001.

#### RECENT PUBLICATIONS

WHO, 2001. Dracunculiasis, Yemen. Wkly Epidemiol. Rec. 76: 22-23.

Figu

Inclusion of information in the Guinea Worm Wrap-Up does not constitute "publication" of that information.

In memory of BOB KAISER.

For information about the GW wrap up, contact Dr. Daniel Colley, Acting Director, WHO Collaborating Center for Research, Training, and Eradication of Dracunculiasis, NCID, Centers for Disease Control and Prevention, F-22, 4770 Buford Highway, NE, Atlanta, GA 30341-3724, U.S.A. FAX: (770) 488-4532. The GW Wrap-Up web location has changed to <a href="http://www.cdc.gov/ncidod/dpd/parasites/guineaworm/default.htm">http://www.cdc.gov/ncidod/dpd/parasites/guineaworm/default.htm</a>



CDC is the WHO Collaborating Center for Research, Training, and Eradication of Dracunculiasis.